


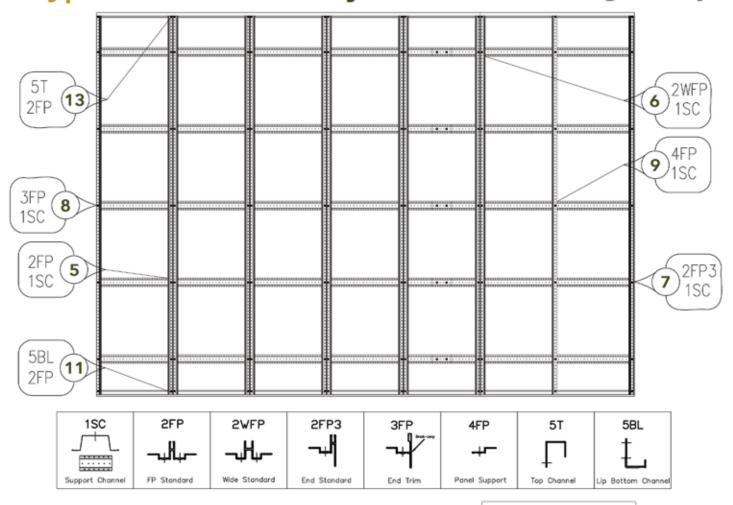
# Table of Contents

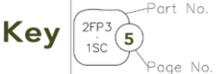
<b>Fixed Pane</b>	el Recessed Standard System	
	cal System Elevation (grid only)el Detailsem Components & Details	
Removable	e Panel Recessed Standard Syste	em
Pane	cal System Elevation (grid only)el Detailsem Components & Details	17
Drywall Pa	nel Recessed Standard System	
Pane	cal System Elevation (grid only) el Details em Components & Details	28
Panal Stylo		2/

#### Fixed Panel Recessed Standard System

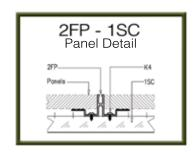


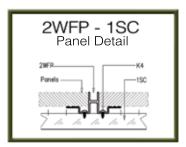
#### Typical Fixed Panel System Elevation (grid only)

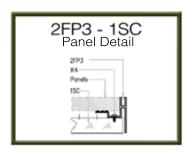


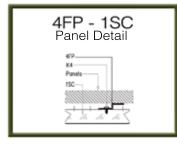


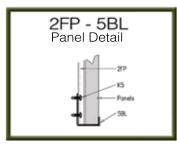
#### **Fixed Panel Details**

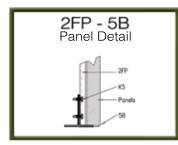


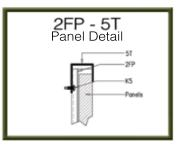












### **Support Channel**

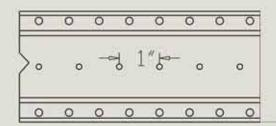


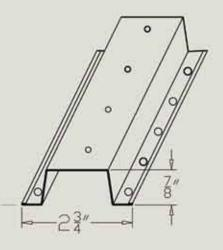
Material Finishes

22 Ga. Steel Galvanized

**Size** | 126"

1SC Support Channel







# **Display Recessed Standard**

Material

Aluminum

**Panels** 

1/4", 5/8", 3/4"

**Finishes** 

Mill, Black Anodized, Powder Coat

**Slotting** 

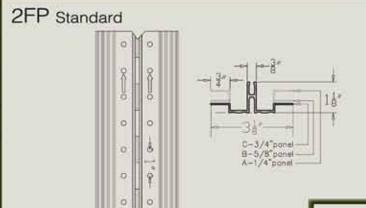
1/2"-1" (On Center), 1"-2" (On Center)

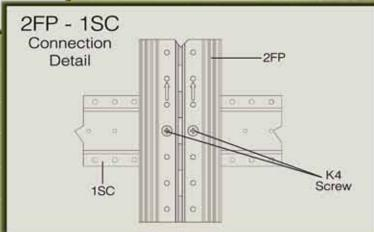
**Stock Sizes** 

96", 120", 144"



Part Number 2FP





#### **Double Wide Display Recessed Standard**

**Material** 

Aluminum

**Panels** 

1/4", 3/4"

**Finishes** 

Mill, Black Anodized, Powder Coat

**Slotting** 

1/2"-1" (On Center), 1"-2" (On Center)

**Stock Sizes** 

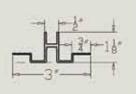
96", 120", 144"

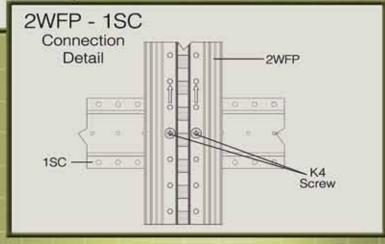


Part Number 2WFP

#### 2WFP Double Wide Display Recessed Standard









# **Display Recessed End Standard**


**Material Aluminum** 

Panels 1/4", 5/8", 3/4"

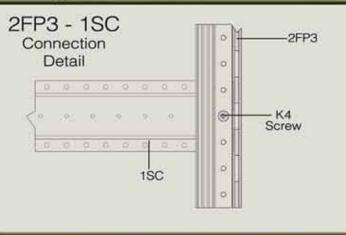
Finishes | Bright Dipped, Black Anodized, Powder Coat

**Slotting** 1/2"-1" (On Center), 1"-2" (On Center)

**Stock Sizes** 96", 120", 144"







#### **End Trim**

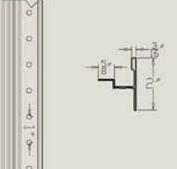
Material Aluminum

1/4", 5/8", 3/4" **Panels** 

**Finishes Bright Dipped, Black Anodized, Powder Coat** 

**Stock Sizes** 96", 120", 144"

3FP EndTrim





3FP - 1SC Connection Detail 3FP 0 0 \_K4 Screw 0 0 Ö 1SC 0



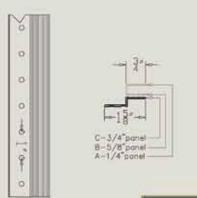
### **Panel Support**

Material Aluminum
Panels 1/4", 5/8", 3/4"

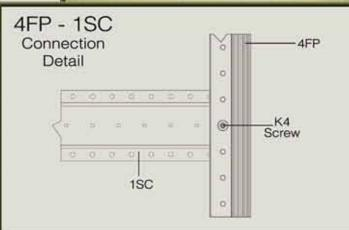
Finishes Mill

**Stock Sizes** 96", 120", 144"

4FP Panel Support



Part Number 4FP



### **Dual Panel Support**

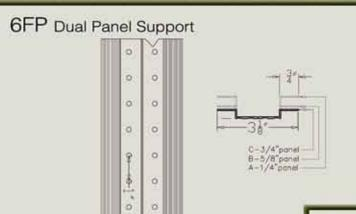
Material Aluminum

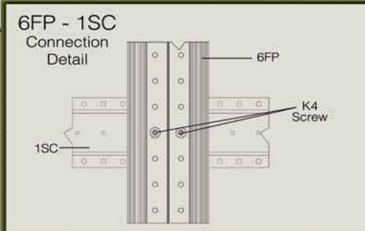
Panels 1/4", 5/8", 3/4"

Finishes Mill

Stock Sizes 96", 120", 144"

Part Number 6FP





# Bottom Channel - (Lip)

Part Number 5BL

Material

**Panels** 

1/4", 5/8", 3/4"

Aluminum

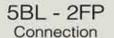
**Finishes** 

Bright Dipped, Black Anodized, Powder Coat

Stock Size 120"



16 1



Detail

2FP

Screw

# **Bottom Channel - (No Lip) Part Number Material** Aluminum 1/4", 5/8", 3/4" **Panels Finishes** Mill **Stock Size** 120" 5B Bottom Channel-(No Lip) 5B - 2FP Connection Detail K5 Screw 5B

# **Top Channel**

Part Number 5

Material

**Panels** 

**Finishes** 

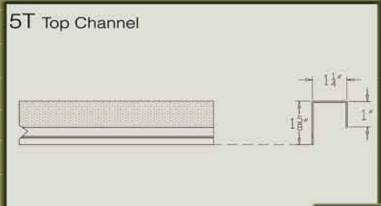
**Stock Size** 

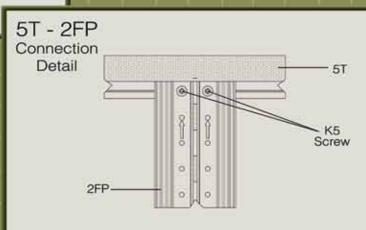
Aluminum

1/4", 5/8", 3/4"

**Bright Dipped, Black Anodized, Powder Coat** 

120"





# **Wall System Hardware**



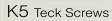








Number 10x5/8

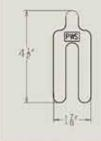






Number 8x1/2

#### K2 Shim Stacks





25 per Stack




















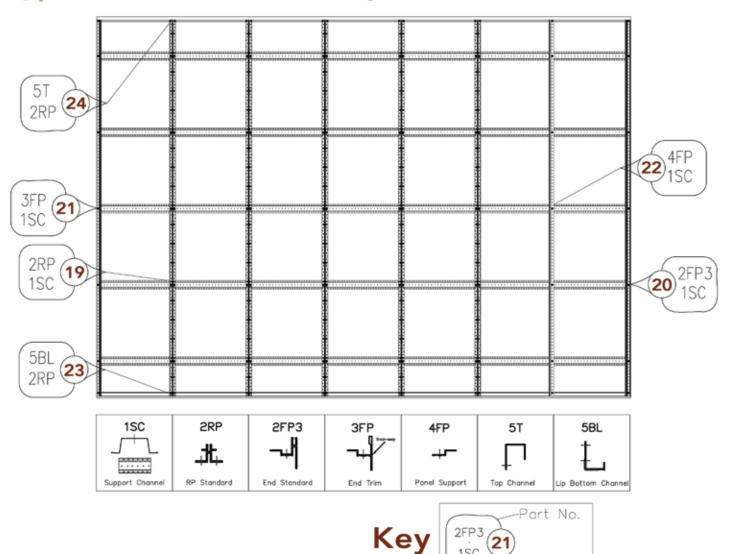
Fixed Panel Recessed Standard System

#### Removable Panel Recessed Standard System



With removable panels you can take advantage of choice. Change the look of your display by choosing from hundreds of styles, from solid to translucent, slatwall to mirrored.

#### Typical Removable Panel System Elevation (grid only)




#### Removable Panel Details


(21

Page No.

1SC



#### **Support Channel**



Part Number 1SC

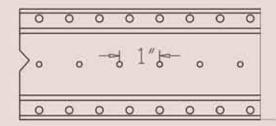
Material

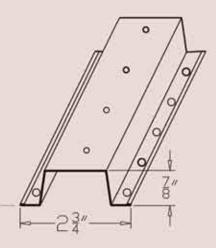
22 Ga. Steel

Finishes Galvanized

Size | 126"

1SC Support Channel







#### **Display Recessed Standard**

Material

Aluminum

**Panels** 

1/4" (mirrors & graphic panels), 3/4"

**Finishes** 


Mill, Black Anodized, Powder Coat

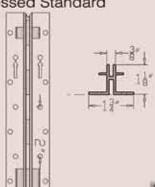
**Slotting** 

1"-2" (On Center)

**Stock Sizes** 

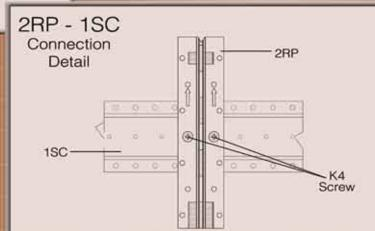
96", 120", 14**4**"







Part Number 2RP



#### **Display Recessed End Standard**

Material

Aluminum

**Panels** 

1/4" (mirrors & graphic panels), 3/4"

**Finishes** 

**Bright Dipped, Black Anodized, Powder Coat** 

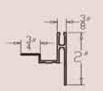
**Slotting** 

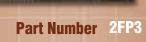
**Stock Sizes** 

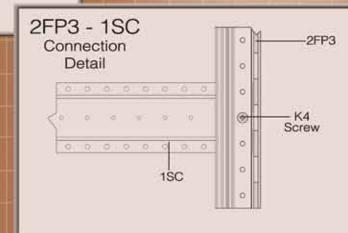
1"-2" (On Center) 96", 120", 144"

2FP3 Display Recessed End Standard











### **End Trim**

**Material** 

Aluminum

**Panels** 

1/4" (mirrors & graphic panels), 3/4"

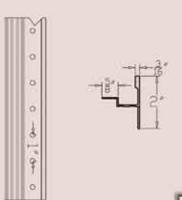
**Finishes** 

**Bright Dipped, Black Anodized, Powder Coat** 

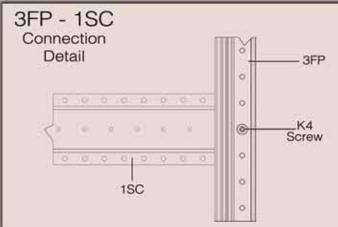
**Stock Sizes** 

96", 120", 144"

3FP EndTrim



Part Number 3FP



### **Panel Support**

Material

Aluminum

**Panels** 

1/4" (mirrors & graphic panels), 3/4"

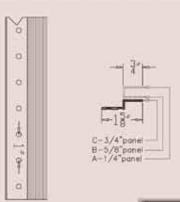
**Finishes** 

Mill

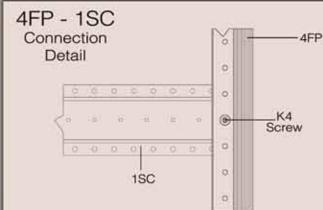
**Stock Sizes** 

96", 120", 144"

4FP Panel Support



Part Number 4FP





# **Bottom Channel - (Lip)**



Part Number 5BL

Material

**Panels** 

1/4" (mirrors & graphic panels), 3/4"

Aluminum

**Finishes** 

Bright Dipped, Black Anodized, Powder Coat

Stock Size | 120"

5BL Bottom Channel-(Lip)

5BL - 2RP Connection Detail

2RP

# **Top Channel**

Part Number 5T

**Material** 

**Panels** 

**Finishes** 

**Stock Size** 

Aluminum

1/4" (mirrors & graphic panels), 3/4"

**Bright Dipped, Black Anodized, Powder Coat** 

120"



5T - 2RP Connection

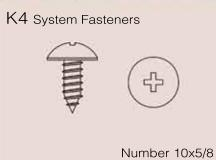
Detail 2RP K5 Screw



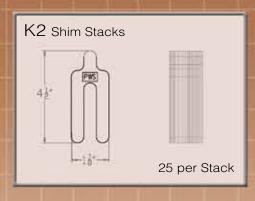
# **Wall System Hardware**





















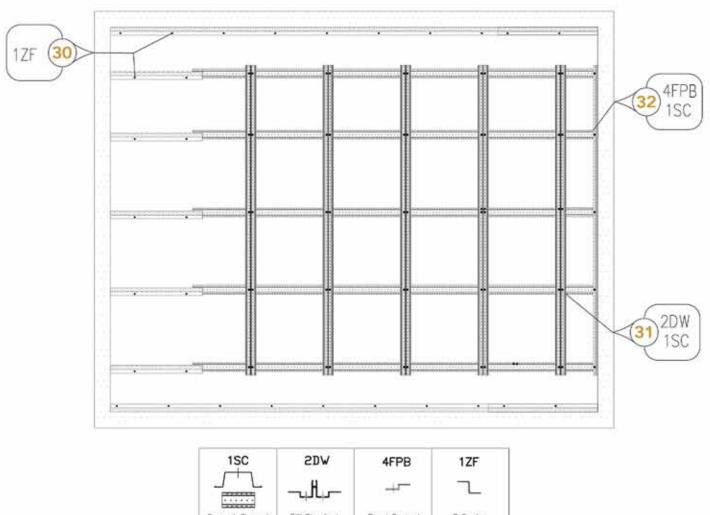
Removable Panel Recessed Standard System

#### Drywall Recessed Standard System



Eliminate hardware alignment problems with guaranteed exact spacing. The finished system measures only 2 inches thick.
No additional studs or track necessary when mounted to an existing wall.

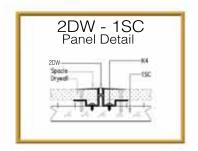
#### Typical Drywall System Elevation (grid only)

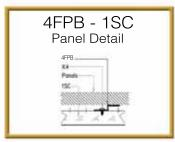







#### **Drywall Panel Details**





#### **Support Channel**



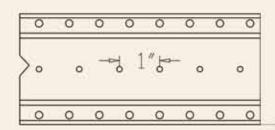
Part Number 1SC

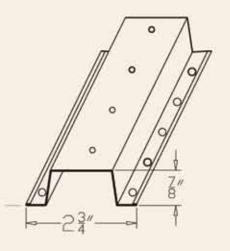
Material Finishes

shes Galvanized
Size 126"

22 Ga. Steel

1SC Support Channel





# **Z-Furring**

Part Number 1ZF

Material

**Finishes** 

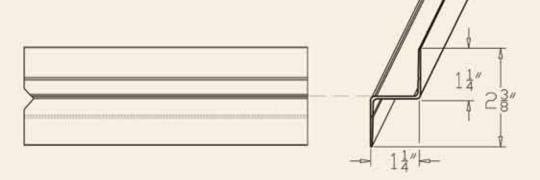
Size

Aluminum

Mill

120"







#### **Display Recessed Standard**

**Material Aluminum** 

5/8" **Panels** 

**Finishes** 

Mill

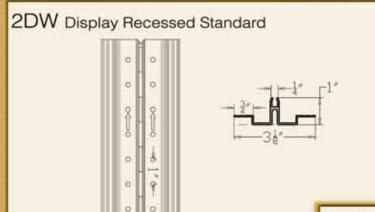
**Slotting** 

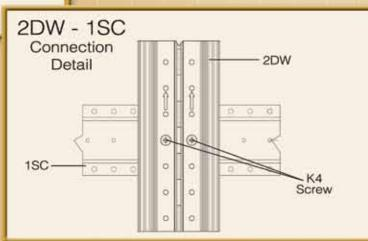
1/2"-1" (On Center), 1"-2" (On Center)

**Stock Sizes** 96", 120", 144"



**Part Number 2DW** 





### **Panel Support**

Material Aluminum
Panels 5/8"

Finishes Mill

**Stock Sizes** 96", 120", 144"

Part Number 4FPB

4FPB Panel Support

0

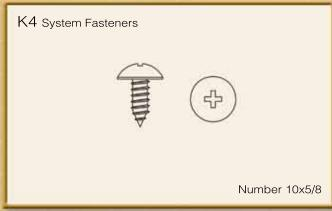


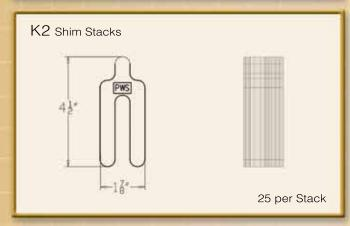
4FPB - 1SC
Connection
Detail

K4
Screw

# **Wall System Hardware**

















Drywall Recessed Standard System

#### Panels and Panel Selection



# Pazwall Panel Styles




Panels come in an array of colors and patterns that offer a wide variety of stylistic possibilities to complete the ideal look for leading retailers. When coupled with Pazwall's® patented wall system, the panels fit perfectly into place, saving hours of costly installation time.





#### **Pazwall Slatwall Panels**

Metal inserts can double the strength of the slatwall groove.





#### **Pazwall Fabric Wrapped Panels**



Pazwall Fabric Wapped Panels are manufactured to your design and application. Choose from a wide variety of Guilford of Maine fabric styles and colors. Self-healing and tackable, Guilford of Maine fabrics are class 1 or A rated (ASTM-84).

Micore 300® is at the core of Paz Fabric Wrapped Panels. A superior substrate that is both tackable and lightweight, Micore® is UL Classified and has a class A flame spread rating developed per ASTM E336-90; classified in accordance with ASTM E413-87.



#### **Terms & Conditions of Sale**

**PAYMENT TERMS (CREDIT PURCHASES):** Net 15 to 30 days from date of invoice with approved credit. Terms may vary for special orders regardless of credit status. Past due invoices subject to finance charges of 1% per month. Customer agrees to pay all costs incurred by Paz Systems in the collection of delinquent amounts, if any, including reasonable attorney's fees.

CREDIT: All orders sold on credit are subject to Credit Department approval.

**PAYMENT TERMS (NON-CREDIT PURCHASES):** First time customers or customers without approved credit, payment terms are 50% upon ordering with the remaining 50% due upon delivery. Credit cards are accepted (Visa, Mastercard, and American Express).

**FREIGHT:** All sales are F.O.B. Destination with transportation allowed via Paz Systems designated mode. Additional charges may apply for expedited shipments, special handling requirements, and orders below certain dollar amounts. All 3rd Party freight orders are F.O.B. Paz Systems warehouse.

**RETURN POLICY:** Stock order products returned within 30 days of invoice must be in saleable condition to qualify for return. Saleable condition is defined as those unused items in original packaging. All returns subject to Paz Systems inspection and acceptance. All accepted returns are subject to a 20% restocking charge. Proof of purchase is required for all return materials. Special orders, discontinued items and items 30 days beyond the invoice date are not eligible for return credit.

**WARRANTY:** Paz Systems warrants that for a period of 1 year from the date it sells a product it will, at its sole option and discretion, refund the purchase price of, repair, or replace such product if it contains a defect in material or workmanship. Absence of Paz Systems' receipt of a written notification of such a defect within this 1 year period shall constitute a waiver of all claims with regard to such product. The foregoing warranty is in lieu of all other warranties, express or implied, including but not limited to the implied warranties of merchant-ability and fitness for a particular purpose. Paz Systems shall in no event be liable for, and Customer hereby agrees to indemnify Paz Systems against all claims related to, special, direct, indirect, consequential, or any damages arising out of or related to the sale, installation, use, or inability to use the product.

**JURISDICTION:** All transactions made pursuant hereto shall be deemed to have been made and entered into in Suffolk County, New York. Any and all disputes arising directly or indirectly from such transactions shall be resolved in the courts of the County of Suffolk, State of New York, to the exclusion of any other court, and any resulting judgment may be enforced by any court having jurisdiction of such an action. All transactions shall be governed by and construed in accordance with the laws of the State of New York.

**AUTHORIZATION:** Paz Systems sales representatives are not authorized to modify these terms and conditions.







#### Paz Systems Inc.

www.pazwall.com

140 Florida Street, Farmingdale, New York 11735-6309 Contact us at 631.420.5959 • fax 631.420.6948 • email: sales@pazsystems.com Visit www.pazwall.com for online instructional videos and specification downloads

